

Minneapolis-St. Paul Regional Cluster Competitiveness Forum

Emergence of the Water Tech Cluster

November 22, 2013 Steve Riedel Minnesota Trade Office

Support to the Water Sector

- DEED/MTO's role
- Water Technology Export Roundtable about 15 since 2009
- Water summit in 2014
- Room for a trade association? See WI's Water Council
- Many reasons to expect growth



Export Stars—Large





(Formerly Osmonics)

GE Water & Process Technologies

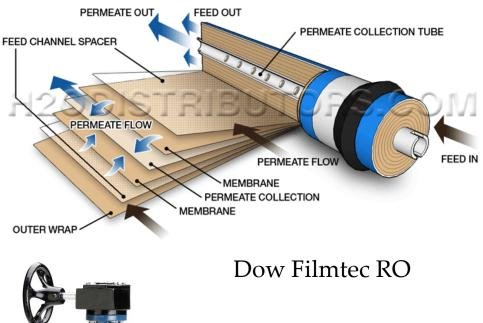







MINNESOTA TRADE OFFICE Department of Employment & Economic Development

What is Water Tech?





Dezurik valve





Export Stars—Small & Medium

- Aeration Industries, Chaska
- Lemna International, MPLS
- Barr Engineering, Edina
- DeZurik, Sartell
- Flatwater Fleet, Duluth
- Even solo consultants—e.g. Cartwright Consulting



Emerging & Promising Companies

- Pristine Environmental
 Concrete Slurry Solution
- Creative Water Solutions
 - Use of sphagnum moss to treat water
 - Used in St Paul public pools



Utility Management Solutions & MeterLogix

 Housing Study: 18 to 39 % reduction in water use
 in sub-metered dwellings





Water Technology Industry

- Lack of a standard industry definition and data issues present challenges to exploring industry.
- U.S. Department of Commerce's definition:
 - "Products and services that cater to wastewater treatment and water purification for industrial or municipal use."
- Department of Commerce and Environmental Technologies Trade Advisory Committee (ETTAC) also provide guidance on sub-sectors to include.



Employment Growth, 2010-2012

 Subsectors with strongest employment growth between 2010 to 2012 were:

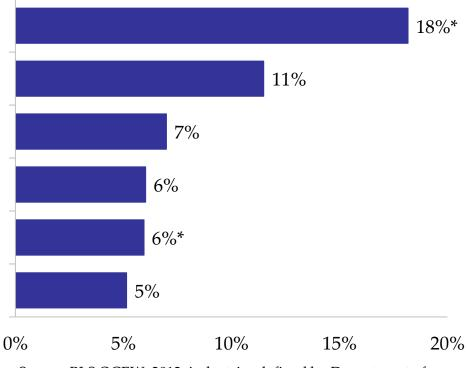
332420 Metal Tank (Heavy Gauge)

332912 Fluid Power Valve & Hose Fitting

326122 Plastics Pipe & Pipe Fitting

423830 Industrial Machinery & Equipment (Wholesale) 333319 Other Commercial & Service Industry Machinery

333911 Pump & Pumping Equipment



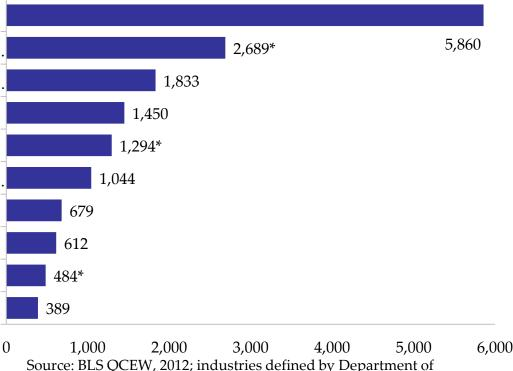
Source: BLS QCEW, 2012; industries defined by Department of Commerce; * Employment estimated due to data suppression



Minnesota Water Tech Employment

Industry has around 900 establishments employing 16,300 workers in Minnesota in 2012.

Industrial Machinery & Equipment Merchant Wholesalers Other Commercial & Service Industry Machinery... Administration of Water Resource & Solid Waste... Pump & Pumping Equipment Manufacturing Metal Tank (Heavy Gauge) Manufacturing Service Establishment Equipment & Supplies Merchant... Fluid Power Valve & Hose Fitting Manufacturing Plastics Pipe & Pipe Fitting Manufacturing Water Supply & Irrigation Systems Hydroelectric Power Generation

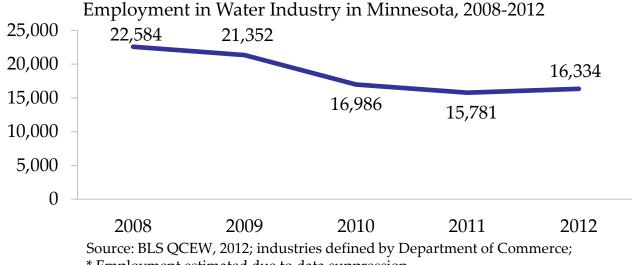


Commerce; * Employment estimated due to data suppression
MINNESOTA TRADE OFFICE

Department of Employment & Economic Development

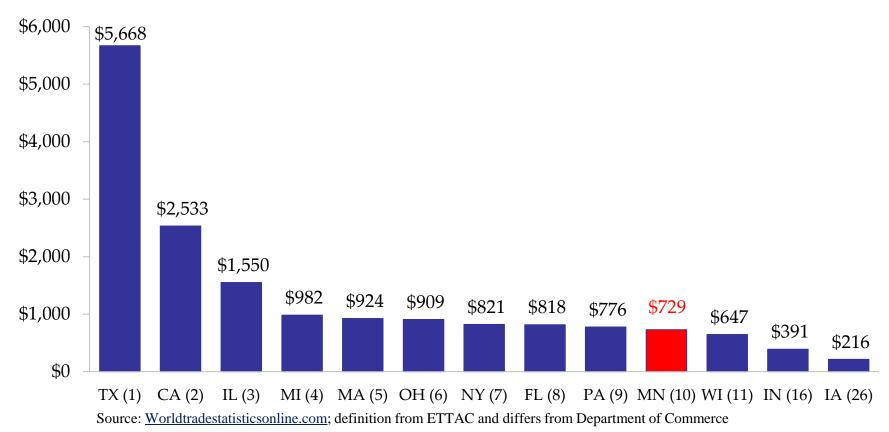
Employment and LQ

- Numerous industry analyses point to surging future water needs that portend strong industry growth.
 - Decline over last five years in Minnesota almost entirely in Hydroelectric Power generation sector.
 - In spite of decline, Minnesota still has a location quotient (LQ) of 1.39 (2012), which suggests a potential competitive advantage.



State Comparison by Exports

 State Ranking of Water Tech Exports, 2012 (in millions) – Top 10 states and selected other Midwestern States.



MINNESOTA TRADE OFFICE Department of Employment & Economic Development

Competitiveness

- Are we competitive in the region and if so why?
 - Number 10 nationally
 - Ecolab, GE & Pentair help us rank #1 in water reuse (reuse to double over next 5 years)
 - Reputation for 10k lakes, stewardship
 - Legacy of Osmonics, filtration/membranes, pumping, aeration firms
 - Global water issues (scarcity, econ growth) as demand drivers
 - Quality of the Labor Force
 - Worth Repeating: Many reasons to expect growth





MINNESOTA TRADE OFFICE 332 Minnesota Street, Suite E200 Saint Paul, MN 55101 USA

Tel (651) 259-7494 • Fax (651) 296-3555 Trade Assistance Help Line: (651) 259-7498 Email: steve.riedel@state.mn.us

www.exportminnesota.com